

PWM-60 IoT Series











Features

- Constant voltage PWM style output with frequency up to 4KHz design compliant IEEE1789-2015 no risk
- Bluetooth Mesh Dimming Function
- Plastic housing with class II design
- Built-in active PFC function
- · Class 2 power unit
- Fully encapsulated with IP67 level
- Typical lifetime>50000 hours and 5 years warranty

Applications

LED strip lighting

(for 12,24 Blank Type only) (except for DA-Type)

- Indoor LED lighting
- LED decorative lighting
- LED architecture lighting
- Type "HL" for use in Class I, Division 2 hazardous (Classified) location.

c¶Us ⋘ CBCE ヒ₭ [fil]

Intelligent lighting control

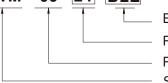
GTIN CODE

MW Search: <u>https://www.meanwell.com/serviceGTIN.aspx</u>

Description

PWM-60 IoT series is a bluetooth ready 60W LED AC/DC LED driver featuring the constant voltage mode with PWM style output, which is able to maintain the brightness homogeneity when driving all kinds of LED strips and constant voltage LED bulbs. PWM-60 IoT operates from $90 \sim 305$ VAC and offers models with different rated voltage ranging between 12V and 48V. Thanks to the high efficiency up to 90%, with the fanless design, the entire series is able to operate for -20° C $\sim +85^{\circ}$ C case temperature under free air convection. The entire series is rated with IP67 ingress protection level and is suitable to work for dry, damp or wet locations. PWM-60 IoT is designed with dimming function that varies the duty cycle of the output, providing great flexibility for LED strips applications.

Model Encoding PWM - 60 - 24 BLE



Built-in wireless module brand and solution
Rated output voltage(12/24/48V)
Rated wattage
Series name

IoT wireless Module brand and solution

Brand	Solution	Wireless standard	Note
Casambi	BLE	Bluetooth low energy mesh 2.4GHz protocol	By request
Tuya	TY1	Bluetooth low energy mesh 2.4GHz protocol	By request
Silvair	SVA	Bluetooth low energy mesh 2.4GHz protocol	By request

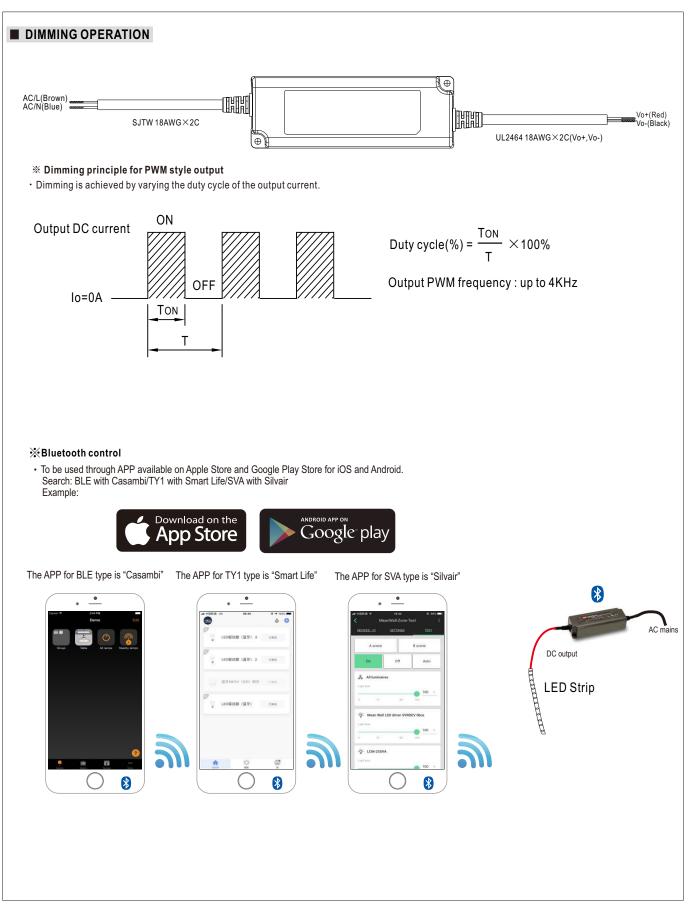


PWM-60 IOT Series

SPECIFICATION

MODEL		PWM-60-12	PWM-60-24	PWM-60-48 🗆		
	DC VOLTAGE	12V	24V	48V		
OUTPUT	RATED CURRENT	5A	2.5A	1.25A		
	RATED POWER	60W	60W	60W		
	PWM FREQUENCY (Typ.)		0000	0000		
	SETUP, RISE TIME Note.2					
	HOLD UP TIME (Typ.)	16ms/115VAC or 230VAC				
INPUT	VOLTAGE RANGE Note.3	90 ~ 305VAC 127 ~ 431VDC				
	FREQUENCY RANGE	(Please refer to "STATIC CHARACTERISTIC" section) 47 ~ 63Hz				
		PF>0.97/115VAC, PF>0.95/230VAC, PF>0.92/277VAC @ full load				
	POWER FACTOR (Typ.)	(Please refer to "POWER FACTOR (PF) CHARACTERISTIC" section)				
	TOTAL HARMONIC DISTORTION	(Please refer to "TOTAL HARMONIC DISTORTION" section)				
	EFFICIENCY (Typ.)	86%	89%	90%		
	AC CURRENT (Typ.)	0.8A / 115VAC 0.4A / 230VAC	0.32A/277VAC			
	INRUSH CURRENT (Typ.)	COLD START 50A(twidth=270µs measured at 50% Ipeak) at 230VAC; Per NEMA 410				
	MAX. NO. of PSUs on 16A CIRCUIT BREAKER	9 units (circuit breaker of type B) / 16 units (circuit breaker of type C) at 230VAC				
	LEAKAGE CURRENT	<0.25mA / 277VAC				
	NO LOAD POWER CONSUMPTION	<1W				
PROTECTION		108 ~ 130% rated output power				
	OVERLOAD	Hiccup mode, recovers automatically af	ter fault condition is removed			
	OVER VOLTAGE	15 ~ 17V	28 ~ 34V	54 ~ 60V		
	OVER VOLIAGE	Shut down o/p voltage, re-power on to	recover			
	OVER TEMPERATURE	Shut down o/p voltage, re-power on to recover				
	WORKING TEMP.	Tcase=-20 ~ +85 $^{\circ}$ C (Please refer to " OL	JTPUT LOAD vs TEMPERATURE'	" section)		
	MAX. CASE TEMP.	Tcase=+85℃		,		
	WORKING HUMIDITY	20 ~ 95% RH non-condensing				
ENVIRONMENT						
-	TEMP. COEFFICIENT	$\pm 0.03\%/C (0 \sim 50\%C)$				
	VIBRATION	10 ~ 500Hz, 5G 12min./1cycle, period for 72min. each along X, Y, Z axes				
	WIRELESS PROTOCOL					
	DIMMING RANGE	Bluetooth low energy 2.4GHz protocol				
H	WIRELESS DISTANCE	0 ~ 100% Minimum dimming level:1%, dim to off Up to 20m				
	DIMMING Note.10	Please refer to "DIMMING OPERATION" section				
SAFETY & - EMC	SAFETY STANDARDS Note.5	UL8750(type "HL"), UL879(for 12V,24V Blank Type only), CSA C22.2 No. 250.13-12; ENEC BS EN/EN61347-1,				
	WITHSTAND VOLTAGE	I/P-O/P:3.75KVAC				
	ISOLATION RESISTANCE	I/P-O/P:100M Ohms / 500VDC / 25°C/	70% RH			
	EMC EMISSION Note.6	Compliance to BS EN/EN55015, BS EN/EN61000-3-2 Class C (@load≧60%) ; BS EN/EN61000-3-3, GB/T 17743, GB17625.1,EAC TP TC 020				
	EMC IMMUNITY	Compliance to BS EN/EN61000-4-2,3,4 2KV),EAC TP TC 020		ndustry level (surge immunity Line-Line		
	MTBF	2938.9K hrs min. Telcordia SR-332 (E	Bellcore); 299.8K hrs min.	MIL-HDBK-217F (25°C)		
-	DIMENSION	150*53*35mm (L*W*H)				
	PACKING	0.49Kg;30pcs/15.7Kg/1.0CUFT				
NOTE	 All parameters NOT specially mentioned are measured at 230VAC input, rated current and 25°C of ambient temperature. De-rating may be needed under low input voltages. Please refer to "STATIC CHARACTERISTIC" sections for details. Length of set up time is measured at first cold start. Turning ON/OFF the driver may lead to increase of the set up time. The driver is considered as a component that will be operated in combination with final equipment. Since EMC performance will be affected by the complete installation, the final equipment manufacturers must re-qualify EMC Directive on the complete installation again. (as available on https://www.meanwell.com//Upload/PDF/EMI_statement_en.pdf) This series meets the typical life expectancy of >50,000 hours of operation when Tcase, particularly (c) point (or TMP, per DLC), is about 75°C or less. Please refer to the warranty statement on MEAN WELL's website at http://www.meanwell.com The ambient temperature derating of 3.5°C/1000m with fanless models and of 5°C/1000m with fan models for operating altitude higher than 2000m(6500ft). For any application note and IP water proof function installation caution, please refer our user manual before using. https://www.meanwell.com/Upload/PDF/LED_EN.pdf When the power is turned on at -40°C, it may enter the pairing mode. The dimming memory function needs at least 5 seconds to complete. The dimming memory function needs at least 5 seconds to complete. The dimming memory function for lighting fixtures, this LED power supply can only be used behind a switch without permanently connected to the mains. 					







PWM-60 IoT Series

■ OFFICIAL WEBSITE AND ECOSYSTEM INFORMATION

CASAMBI

The real time Bluetooth IC temperature is shown in the APP. In case it reaches above 77 °C (equivalent to Tc 85°C), the driver will be turn off to provide a protection. In case the units is cooled down, it can be manually turn ON and back to normal operation again.

NOTE: 1. This software temperature protection is an extra independent function from driver its own hardware over temperature protection(when it is enabled, it needs re-AC power on to recover).

2.In general the software temperature protection is triggered before the hardware one when in over temperature.

3.Website: https://www.casambi.com

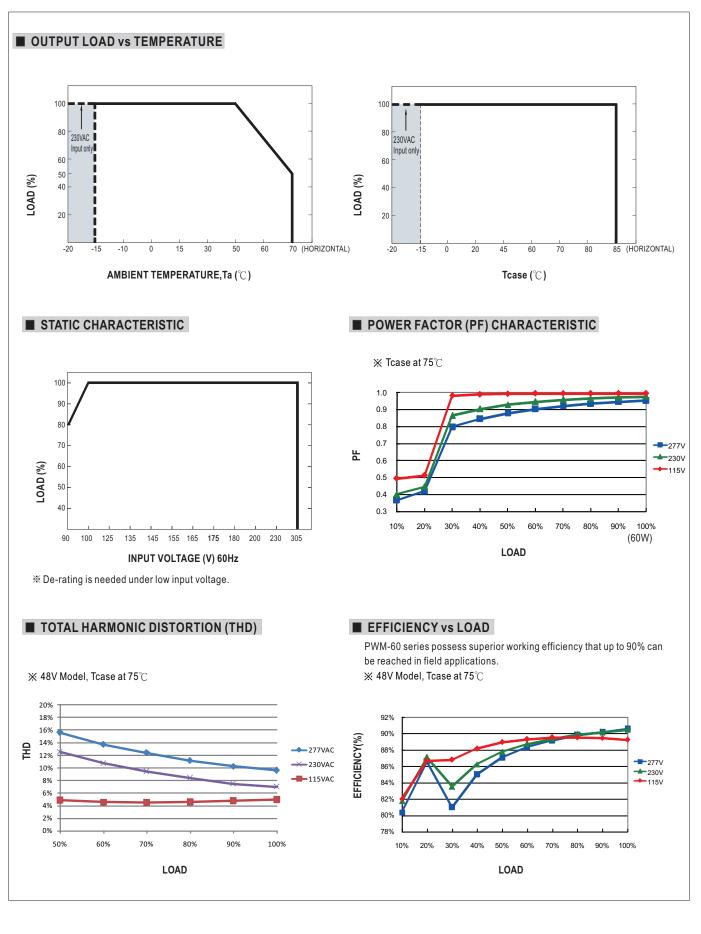


NOTE: 1.Website: https://www.tuya.com

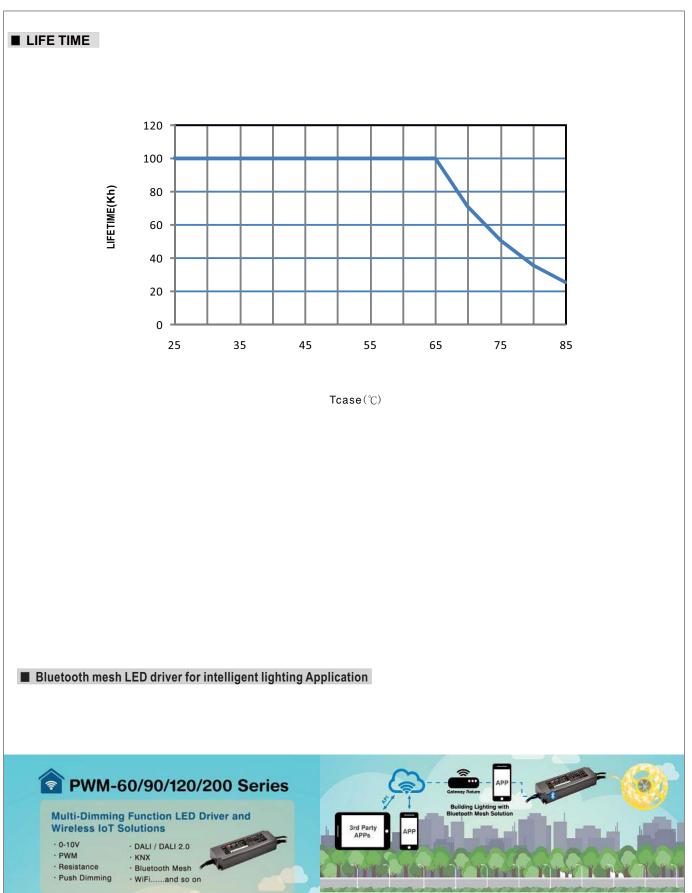
SILVAIR

NOTE: 1.Website: https://www.silvair.com

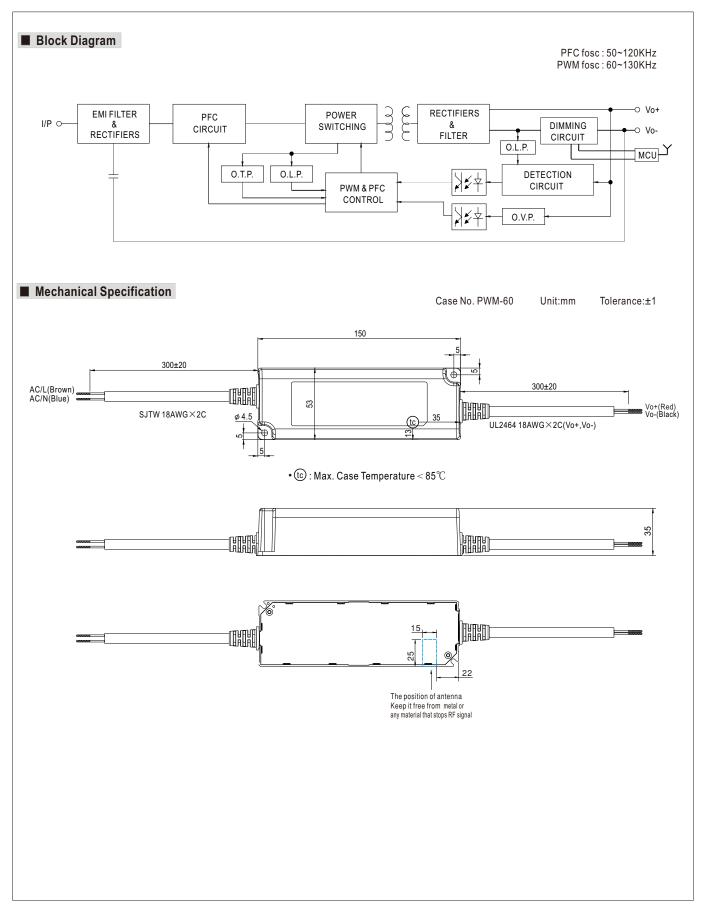






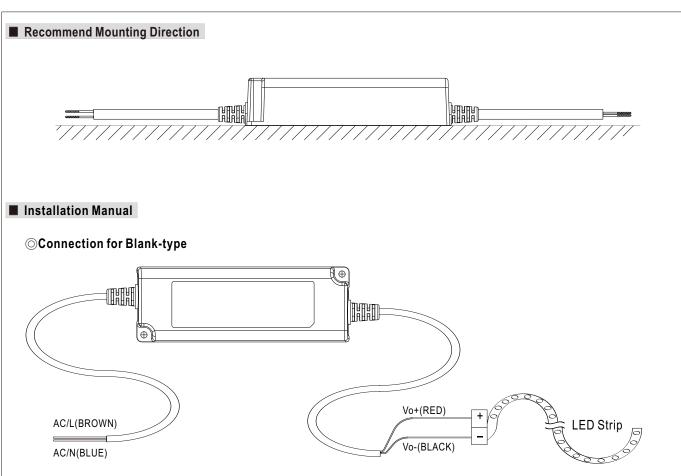








PWM-60 IoT Series



⊘Cautions

- Before commencing any installation or maintenance work, please disconnect the power supply from the utility. Ensure that it cannot be re-connected inadvertently!
- Keep proper ventilation around the unit and do not stack any object on it. Also a 10-15 cm clearance must be kept when the adjacent device is a heat source.
- Mounting orientations other than standard orientation or operate under high ambient temperature may increase the internal component temperature and will require a de-rating in output current.
- Current rating of an approved primary /secondary cable should be greater than or equal to that of the unit. Please refer to its specification.
- For LED drivers with waterproof connectors, verify that the linkage between the unit and the lighting fixture is tight so that water cannot intrude into the system.
- For dimmable LED drivers, make sure that your dimming controller is capable of driving these units.PWM series require 0.15mA each unit.
- Tc max. is identified on the product label. Please make sure that temperature of Tc point will not exceed limit.
- Suitable for indoor use or outdoor use without direct sunlight exposure. Please avoid immerse in the water over 30 minutes.
- The power supply is considered as a component that will be operated in combination with final equipment. Since EMC performance will be affected by the complete installation, the final equipment manufacturers must re-qualify EMC Directive on the complete installation again.